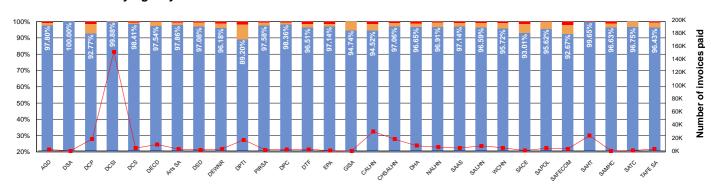
Accounts Payable


Treasurer's Instruction 11 Reporting

Invoice Payment Time by:	August 2017					
Volume	SA Health		Agencies (excluding SA Health)		Total	
Invoices paid within 30 calendar days or less	73,807	95.92%	244,853	98.12%	318,660	97.60%
Invoices paid within 31 to 60 calendar days	2,336	3.04%	3,889	1.56%	6,225	1.91%
Invoices paid greater than 60 calendar days	807	1.05%	796	0.32%	1,603	0.49%
Total number of invoices paid	76,950		249,538		326,488	

Total Volume by Agency



Total Volume by Month



	Volume - 2017/18 Year-to-date								
,	SA Health		Agencies (excluding SA H	lealth)	Total				
	134,869	95.89%	361,209	97.93%	496,078	97.36%			
	4,156	2.95%	6,131	1.66%	10,287	2.02%			
	1,631	1.16%	1,515	0.41%	3,146	0.62%			
Total	140,656		368,855		509,511				

Please note: The Invoice Payment Performance for August 2017 has been retrospectively adjusted following authorised corrections. The revised performance is reflected in the year-to-date data provided in this report.

Run on: 01-Dec-2017 5:33:47PM Page 1 of 2

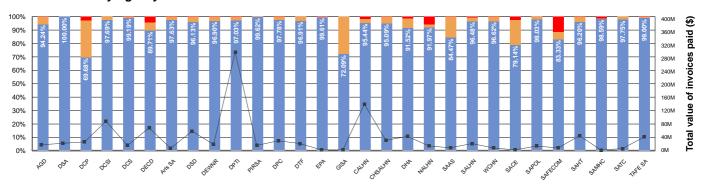


Accounts Payable

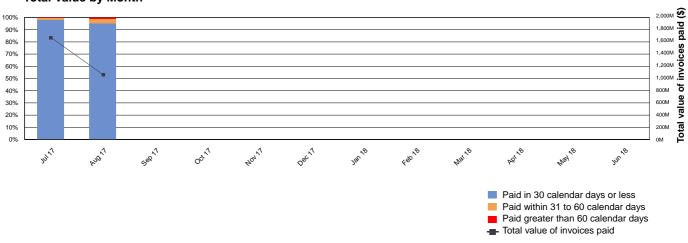
Treasurer's Instruction 11 Reporting

Invoice Payment Time by:	August 2017						
Value	SA Health		Agencies (excluding SA Health)		Total		
Invoices paid within 30 calendar days or less	\$ 244,733,120.56	94.40%	\$ 753,704,343.07	95.57%	\$ 998,437,463.63	95.28%	
Invoices paid within 31 to 60 calendar days	\$ 10,768,222.15	4.15%	\$ 28,857,372.99	3.66%	\$ 39,625,595.14	3.78%	
Invoices paid greater than 60 calendar days	\$ 3,747,617.67	1.45%	\$ 6,043,996.59	0.77%	\$ 9,791,614.26	0.93%	
Total value of invoices paid	\$ 259,248,960.38		\$ 788,605,712.65		\$ 1,047,854,673.03		

Total Value by Agency



Total Value by Month



	SA Health		Agencies (excluding SA Hea	alth)	Total		
	\$467,487,655.33	95.12%	\$ 2,145,040,221.20	97.45%	\$ 2,612,527,876.53	97.02%	
	\$17,260,774.67	3.51%	\$ 47,383,344.23	2.15%	\$ 64,644,118.90	2.40%	
	\$6,740,324.52	1.37%	\$ 8,729,757.22	0.40%	\$ 15,470,081.74	0.57%	
Total	\$491,488,754.52		\$ 2,201,153,322.65		\$ 2,692,642,077.17		

Run on: 01-Dec-2017 5:34:03PM Page 2 of 2