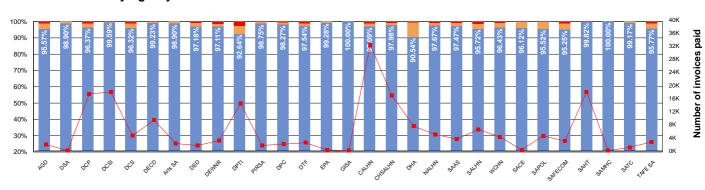


### **Accounts Payable**

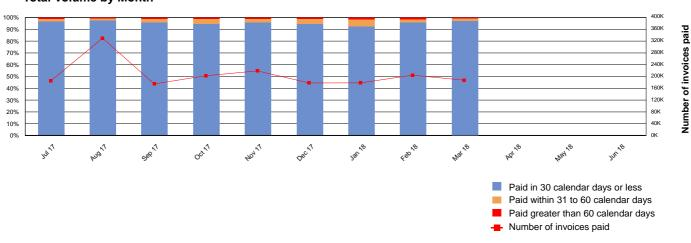
# **Treasurer's Instruction 11 Reporting**

Invoice Payment Time by:	March 2018					
Volume	SA Health		Agencies (excluding SA Health)		Total	
Invoices paid within 30 calendar days or less	73,395	96.54%	106,133	97.34%	179,528	97.01%
Invoices paid within 31 to 60 calendar days	1,953	2.57%	2,078	1.91%	4,031	2.18%
Invoices paid greater than 60 calendar days	677	0.89%	825	0.76%	1,502	0.81%
Total number of invoices paid	76,025		109,036		185,061	

#### **Total Volume by Agency**



#### **Total Volume by Month**



	Volume - 2017/18 Year-to-date								
	SA Health		Agencies (excluding SA H		Total				
	606,485	94.15%	1,153,336	96.74%	1,759,821	95.83%			
	29,003	4.50%	30,396	2.55%	59,399	3.23%			
	8,705	1.35%	8,520	0.71%	17,225	0.94%			
Total	644,193		1,192,252		1,836,445				

Please note: The Invoice Payment Performance for March 2018 has been retrospectively adjusted following authorised corrections. The revised performance is reflected in the year-to-date data provided in this report.

Run on: 16-Apr-2018 4:32:41PM Page 1 of 2

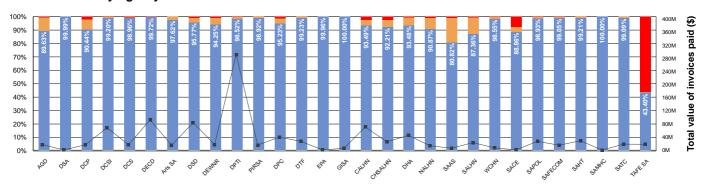


# **Accounts Payable**

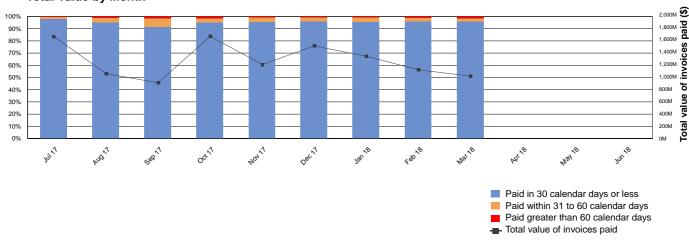
# **Treasurer's Instruction 11 Reporting**

Invoice Payment Time by:	March 2018						
Value	SA Health		Agencies (excluding SA Health)		Total		
Invoices paid within 30 calendar days or less	\$ 175,640,165.31	92.20%	\$ 789,535,754.36	96.71%	\$ 965,175,919.67	95.86%	
Invoices paid within 31 to 60 calendar days	\$ 11,967,506.04	6.28%	\$ 13,562,327.60	1.66%	\$ 25,529,833.64	2.54%	
Invoices paid greater than 60 calendar days	\$ 2,891,323.95	1.52%	\$ 13,284,954.26	1.63%	\$ 16,176,278.21	1.61%	
Total value of invoices paid	\$ 190,498,995.30		\$ 816,383,036.22		\$ 1,006,882,031.52		

#### **Total Value by Agency**







	Value - 2017/18 Year-to-date								
	SA Health		Agencies (excluding SA Hea	alth)	Total				
	\$1,869,275,288.55	90.45%	\$ 9,011,986,939.32	96.82%	\$ 10,881,262,227.87	95.67%			
-	\$158,864,780.56	7.69%	\$ 223,327,828.01	2.40%	\$ 382,192,608.57	3.36%			
•	\$38,485,041.98	1.86%	\$ 72,301,958.82	0.78%	\$ 110,787,000.80	0.97%			
Total	\$2,066,625,111.09		\$ 9,307,616,726.15		\$ 11,374,241,837.24				

Run on: 16-Apr-2018 4:32:43PM Page 2 of 2