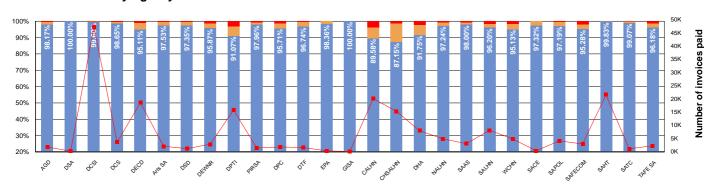
Accounts Payable

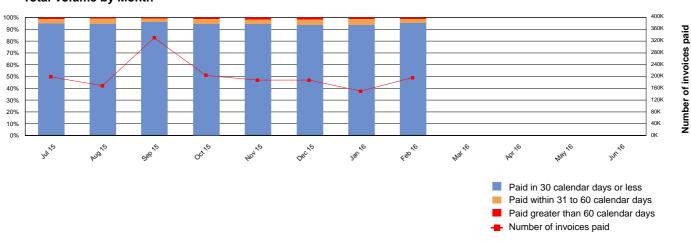
Treasurer's Instruction 11 Reporting

Invoice Payment Time by:	February 2016					
Volume	SA Health		Agencies (excluding SA Health)		Total	
Invoices paid within 30 calendar days or less	58,409	91.49%	126,398	97.44%	184,807	95.48%
Invoices paid within 31 to 60 calendar days	3,998	6.26%	2,365	1.82%	6,363	3.29%
Invoices paid greater than 60 calendar days	1,433	2.24%	952	0.73%	2,385	1.23%
Total number of invoices paid	63,840		129,715		193,555	

Total Volume by Agency



Total Volume by Month



	Volume - 2015/16 Year-to-date							
	SA Health		Agencies (excluding SA H	lealth)	Total			
	492,936	90.01%	1,029,969	97.51%	1,522,905	94.95%		
	43,322	7.91%	20,798	1.97%	64,120	4.00%		
	11,397	2.08%	5,509	0.52%	16,906	1.05%		
Total	547,655		1,056,276		1,603,931			

Please note: The Invoice Payment Performance for February 2016 has been retrospectively adjusted following authorised corrections. The revised performance is reflected in the year-to-date data provided in this report.

Run on: 11-Mar-2016 10:00:40AM Page 1 of 2

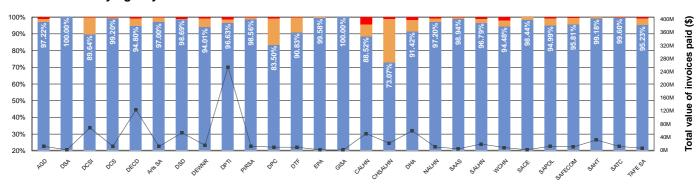


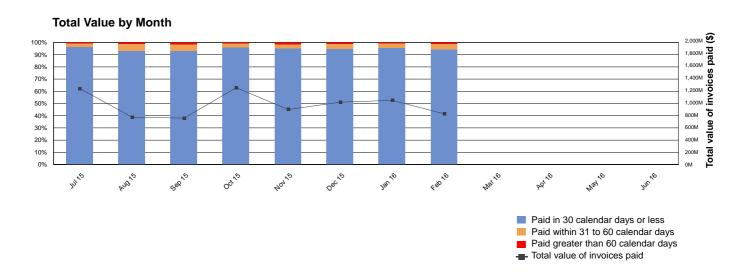
Accounts Payable

Treasurer's Instruction 11 Reporting

Invoice Payment Time by:	February 2016					
Value	SA Health		Agencies (excluding SA Health)		Total	
Invoices paid within 30 calendar days or less	\$ 152,162,884.64	89.51%	\$ 619,654,565.23	95.63%	\$ 771,817,449.87	94.35%
Invoices paid within 31 to 60 calendar days	\$ 14,150,509.91	8.32%	\$ 23,600,521.77	3.64%	\$ 37,751,031.68	4.62%
Invoices paid greater than 60 calendar days	\$ 3,687,256.51	2.17%	\$ 4,744,550.92	0.73%	\$ 8,431,807.43	1.03%
Total value of invoices paid	\$ 170,000,651.06		\$ 647,999,637.92		\$ 818,000,288.98	

Total Value by Agency





Value - 2015/16 Year-to-date							
	SA Health		Agencies (excluding SA Hea	alth)	Total		
	\$1,247,524,005.39	87.93%	\$ 6,095,077,618.95	96.66%	\$ 7,342,601,624.34	95.06%	
	\$143,376,329.37	10.11%	\$ 170,858,809.10	2.71%	\$ 314,235,138.47	4.07%	
•	\$27,811,674.82	1.96%	\$ 39,532,917.29	0.63%	\$ 67,344,592.11	0.87%	
Total	\$1,418,712,009.58		\$ 6,305,469,345.34		\$ 7,724,181,354.92		

Run on: 11-Mar-2016 10:00:42AM Page 2 of 2