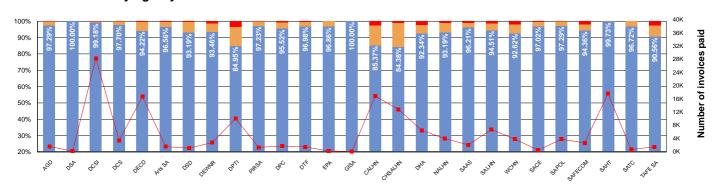
Number of invoices paid

Accounts Payable

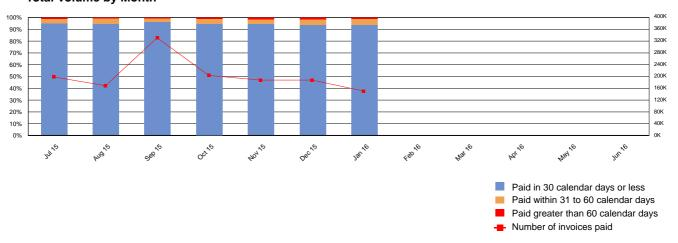
Treasurer's Instruction 11 Reporting

Invoice Payment Time by:	January 2016					
Volume	SA Health		Agencies (excluding SA Health)		Total	
Invoices paid within 30 calendar days or less	46,529	88.68%	92,381	96.09%	138,910	93.48%
Invoices paid within 31 to 60 calendar days	4,989	9.51%	3,107	3.23%	8,096	5.45%
Invoices paid greater than 60 calendar days	952	1.81%	648	0.67%	1,600	1.08%
Total number of invoices paid	52,470		96,136		148,606	

Total Volume by Agency



Total Volume by Month



		Volume - 2015/16 Year-to-date						
	SA Health		Agencies (excluding SA H		Total	Total		
	434,527	89.81%	903,571	97.52%	1,338,098	94.88%		
	39,324	8.13%	18,433	1.99%	57,757	4.10%		
	9,964	2.06%	4,557	0.49%	14,521	1.03%		
Total	483,815		926,561		1,410,376			

Please note: The Invoice Payment Performance for January 2016 has been retrospectively adjusted following authorised corrections. The revised performance is reflected in the year-to-date data provided in this report.

Run on: 12-Feb-2016 3:13:44PM Page 1 of 2

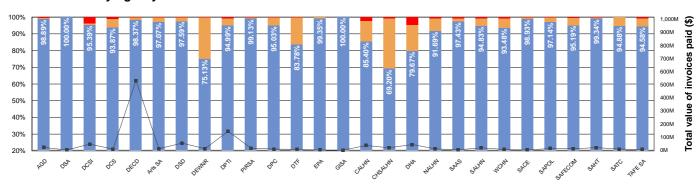


Accounts Payable

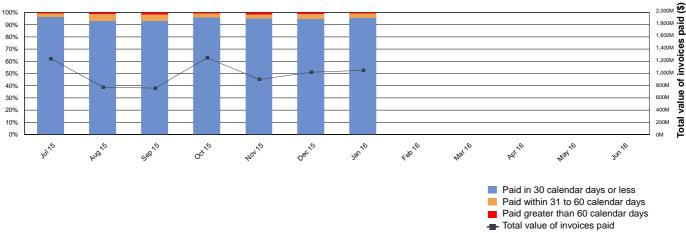
Treasurer's Instruction 11 Reporting

Invoice Payment Time by:	January 2016						
Value	SA Health		Agencies (excluding SA Health)		Total		
Invoices paid within 30 calendar days or less	\$ 108,252,827.47	83.55%	\$ 880,250,880.25	97.13%	\$ 988,503,707.72	95.43%	
Invoices paid within 31 to 60 calendar days	\$ 18,265,108.70	14.10%	\$ 22,049,783.54	2.43%	\$ 40,314,892.24	3.89%	
Invoices paid greater than 60 calendar days	\$ 3,051,018.37	2.35%	\$ 3,963,202.60	0.44%	\$ 7,014,220.97	0.68%	
Total value of invoices paid	\$ 129,568,954.54		\$ 906,263,866.39		\$ 1,035,832,820.93		

Total Value by Agency







			Value - 2015/16 Yea	r-to-date			
	SA Health		Agencies (excluding SA Hea	alth)	Total		
	\$1,095,361,120.75	87.72%	\$ 5,475,423,053.72	96.78%	\$ 6,570,784,174.47	95.14%	
	\$129,225,819.46	10.35%	\$ 147,258,287.33	2.60%	\$ 276,484,106.79	4.00%	
•	\$24,124,418.31	1.93%	\$ 34,788,366.37	0.61%	\$ 58,912,784.68	0.85%	
Total	\$1,248,711,358.52		\$ 5,657,469,707.42		\$ 6,906,181,065.94		

Run on: 12-Feb-2016 3:13:42PM Page 2 of 2